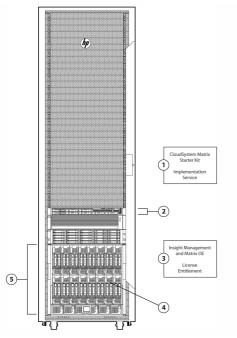
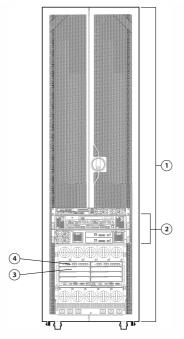
Overview

### **Starter Kit**



#### **Starter Kit - Front**

- 1. Onsite CloudSystem Matrix Starter Kit Implementation
- Central Management Server (CMS)
   HP ProLiant DL360p Gen8 server (recommended CMS)
- Complete Matrix OE (including Insight Control) and Virtual Connect Enterprise Manager.
- 4. 16 half-height device bays available for populating with server 4. blades
- 5. HP BladeSystem c7000 enclosure, single phase



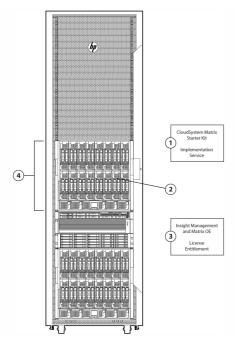
#### Starter Kit - Rear

- HP Intelligent Series rack, and rack and power options NOTE: Rack is not included with the Matrix Starter Kit
- 2. Shown above with HP 3PAR StoreServ 7200 Storage. HP Fibre Channels SAN supported include HP EVA, 3PAR F-Series, T-Series, P10000 and 3PAR StoreServ 7200, 7400 & 10000
- Interconnect bays 3 & 4 available for additional HP Virtual Connect FlexFabric modules (redundant pair)
   OR (not shown) HP Virtual Connect 8Gb 24-Port FC modules (redundant pair)
  - HP Virtual Connect FlexFabric modules (redundant pair)
     OR (not shown) HP Virtual Connect Flex-10 10-Gb Ethernet modules (redundant pair), OR HP Virtual Connect Flex-10/10D Module

# **Expansion Kit**

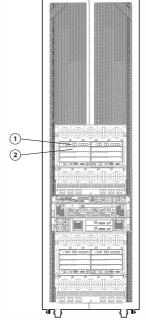


### Overview



#### **Expansion Kit - Front**

- Onsite CloudSystem Matrix Expansion Kit Implementation Service (for Expansion Kit orders purchased after an initial Matrix environment is implemented)
- 2. 16 half-height device bays available for populating with server 2. blades
- Complete Matrix OE (including Insight Control) and Virtual Connect Enterprise Manager
- 4. HP BladeSystem c7000 enclosure



#### **Expansion Kit - Rear**

- HP Virtual Connect FlexFabric modules (redundant pair)
   OR (not shown) HP Virtual Connect Flex-10 10-Gb Ethernet
   modules (redundant pair), OR (not shown) HP Virtual Connect
   Flex-10/10D Module
- Interconnect bays 3 & 4 available for additional HP Virtual Connect FlexFabric modules (redundant pair)
   OR (not shown) HP Virtual Connect 8Gb 24-Port FC modules (redundant pair)), OR (not shown) HP Virtual Connect Flex-10/10D Module

**NOTE:** All HP CloudSystem Matrix infrastructure ships with licensed disaster protection for both physical and virtual servers, in coordination with data replication provided by EVA, XP Continuous Access software, or 3PAR. Disaster recovery protection can be achieved by implementing a secondary infrastructure at a remote location, and enabling storage replication between the two sites.

### **Overview**

# **What's New**

Updates for version 7.3, include these new capabilities:

- Provision virtual/physical server in am IPv6 network with a static IP Address
- Add VM disks without requiring a reboot
- Support VMs with multiple data stores and thin provisioning
- Configure network with no IP
- Ability to add/remove a network from an instantiated VM server
- Perform memory and CPU changes to a running VM
- Allow the admin to change the cost of deployed services (CLI only)
- Allow admin to specify the cost of customization (e.g., SW, NW)



### Standard Features

#### **Product Features**

HP CloudSystem Matrix is Infrastructure-as-a-Service (IaaS) for private and hybrid cloud environments, allowing users to provision infrastructure in minutes for physical and virtual. This offering includes a self-service infrastructure portal for quick auto-provisioning, along with built-in lifecycle management to optimize infrastructure, manage the resource pools, and help ensure uptime. Matrix is integrated by design with broad support of heterogeneous environments including cloud-bursting to a variety of public cloud providers including HP Cloud Services.

- Provision infrastructure and applications in minutes for physical and virtual.
- Reduce TCO up to 56% with built-in infrastructure life-cycle management.
- Integrated by design; includes support of heterogeneous environments.

HP Cloud Maps accelerate automation of cloud service deployments and ensure consistency and reliability of the implementation of service catalogs.

HP CloudSystem Matrix is optimized for HP ProLiant and HP Integrity servers as well as HP storage and HP networking, but also supports 3rd party x86 servers, networking, and storage. Supported operating systems are Windows, Linux and HP-UX. Supported hypervisors include VMware, Microsoft HyperV, Red Hat KVM, and Integrity VMs.

For more information above HP CloudSystem Matrix information, see: http://www.hp.com/go/matrix
For more information about HP BladeSystem, see: http://www.hp.com/go/bladesystem
For more information about HP Insight software, see: http://www.hp.com/go/insight
For more information about HP Virtual Connect, see: www.hp.com/go/virtualconnect
For more information about HP Storage, see: www.hp.com/go/storage
For more information about Factory Express, see: http://h71028.www7.hp.com/enterprise/cache/97688-0-0-225-121.html

For more information about Cloud Service Automation for Matrix, see: www.hp.com/go/csa4matrix



### **HP CloudSystem Matrix**

# How to order HP CloudSystem Matrix

# **Ordering HP CloudSystem Matrix**

The method for purchasing HP CloudSystem Matrix is simple. Start by ordering a HP CloudSystem Matrix Kit for ProLiant, which contains the infrastructure needed for a fully-working environment supporting up to 16 HP ProLiant half-height server blades. Add additional kits now or in the future to expand your HP CloudSystem Matrix infrastructure with additional infrastructure and blades. The central management server (CMS) host implemented with the first kit simply extends its domain to manage additional infrastructure that might be added with additional Matrix kits.

**NOTE**: Additional expansion kits may also be purchased separately. Expansion kits ordered separately will come with the Matrix Expansion Kit Integration Implementation Service.

**NOTE:** Additional expansion kits purchased must be co-located with the initial kit to which they are connecting to.

**NOTE:** For detailed ordering information please see the Configuration Information Factory Integrated Models section of this QuickSpecs.

With all HP CloudSystem Matrix kit orders, the following services are included:

- Factory services to default configure, rack, and cable the infrastructure in a rack,
- Verify and update firmware for the entire solution being purchased (the CloudSystem Matrix kits
  and the supported blades and options purchased with those kits) to the latest current CloudSystem
  Matrix firmware release set. This ensures that the CloudSystem Matrix solution will leave the
  factory with the right levels of firmware needed for the end to end solution to be successful. (For
  specific version numbers supported and required, please refer to the HP CloudSystem Matrix
  Compatibility Chart on http://www.hp.com/go/matrixcompatibility)
- Coordinate hand-off to Technology Services (TS) or authorized partner. A TS or partner project
  manager is assigned for managing pre-engagement and assigning a team of engineers to perform
  the implementation service at the customer's site.

Factory Express custom configuration services should be added to the order if an EVA configuration is also purchased in the same rack with Matrix kits, or if any other custom factory services are needed. Factory Express uses its standard processes for capturing customer intent and requirements, as well as providing order verification services.

While Factory Integration/Factory Express are building the CloudSystem Matrix environment for a given customer, an assigned project manager from Technology Services (TS) will begin managing a team of TS engineers to start planning the rollout of the implementation service, including engaging with the customer on environmental requirements and related details. TS engineers will start the actual implementation on the Matrix equipment as soon as possible after its arrival date at the customer site.

**NOTE:** The account team must initiate contact with a Factory Express Engagement Project Manager (EPM) to initiate the Factory Express processes, including communication of the Customer Intent Document (CID).

The Technology Services CloudSystem Matrix Starter Kit Implementation Service is detailed in a section below.



### **HP CloudSystem Matrix**

### HP Matrix Operating Environment

The HP Matrix Operating Environment is cloud management software for infrastructure as a service (laaS) that enables you to:

- Design and provision infrastructure services in minutes via a self-service portal
- Optimize infrastructure for capacity planning and showback/chargeback
- Protect service continuity with automated cost-effective failover

The HP Matrix Operating Environment, which includes HP Insight Control, is at the core of the HP CloudSystem Matrix, an infrastructure as a service (IaaS) solution for private and hybrid cloud deployments, built on proven HP Converged Infrastructure technologies. It is available for both HP ProLiant and HP Integrity servers as well as for provisioning third party x86 virtual machine environments.

**NOTE:** See the HP Matrix Operating Environment for ProLiant QuickSpecs for more details http://h18000.www1.hp.com/products/quickspecs/13050\_div/13050\_div.html (Worldwide)

### HP CloudSystem Matrix Starter Kit Implementation Service (onsite), plus additional services

In addition to the CloudSystem Matrix Implementation Service, HP highly recommends HP Education Services (for customer training and education) and additional Technical Services, as well as in-depth installation or implementation services as needed. These recommended services are listed in the "HP Care Pack services" section later in this document. The onsite CloudSystem Matrix Implementation Service for the starter kit consists of these steps:

- Upon delivery to customers site, unpack and inspect for damages
- Integrate kits (included in the initial kit order, maximum of 5 total Matrix kits. Additional Matrix expansion kits on same order require Matrix Expansion Kit Implementation Service) hardware in to customers environment, power, network cabling
- Installation and configuration of the central management server (CMS)
  - O Installation and configuration of the software required for management
- Deployment of operating systems to configured LUNs on the optionally purchased EVA P6000,
   3PAR or other HP SAN or an existing SAN
  - 1 HP server blade running a native OS of the customer's choice (Windows, Linux) on a boot LLIN
  - 2 HP server blades each running a single hypervisor of the customer's choice (VMware ESX, Microsoft Hyper-V or KVM), each on their own boot LUN (hypervisor licenses are customer provided unless purchased from HP as part of the order)

**NOTE:** Installation and deployment of KVM requires additional service credits. See section on Ordering CloudSystem Matrix.

- Configuration of up to 2 VMs
- O 1 HP server blade installed and configured to be a target for a blade move
- Configure up to two physical target server operating systems to boot from SAN
  - Orientation of the CloudSystem Matrix solution
  - O Navigation through installed components and all management software
  - O Review of the configured hardware components and their configuration
  - Review of the completed system topology
  - O How to call HP for support
  - Availability of additional services, educational services, etc. See: http://www.hp.com/services/insight and http://www.hp.com/learn/proliant
  - CloudSystem Matrix demonstrations. See: http://www.hp.com/go/matrix



### **HP CloudSystem Matrix**

**HP CloudSystem Matrix Implementation Service** (onsite)

Ordering additional CloudSystem Matrix expansion kits after the initial CloudSystem Matrix kit order or **Expansion Kit Integration** installing more than 5 total kits during the initial installation, includes the CloudSystem Matrix Expansion Kit Integration Implementation Service. Each CloudSystem Matrix Expansion Kit Implementation Service will integrate up to four Matrix expansion kits to an existing Matrix customer environment (single Matrix CMS server). The onsite CloudSystem Matrix Expansion Kit Integration Implementation Service for the Expansion Kits consists of these steps:

- Upon delivery to customers site, unpack and inspect for damages
- Integrate Matrix Expansion Kits hardware in to customers environment, power, network cabling
  - Change the firmware versions to be compatible with the version requirements of the existing CloudSystem Matrix customer environment
- Configure up to one physical target server operating systems to boot from SAN
- Perform one of the CloudSystem Matrix demonstrations to verify the Expansion Kits integration is completed successfully.

### **HP CloudSystem Matrix Conversion Services**

HP CloudSystem Matrix Conversion Services convert your existing HP BladeSystem equipment into a fully operational CloudSystem Matrix solution. Converting your existing equipment allows you to build on the investment in your BladeSystem infrastructure and benefit from the advantages that a CloudSystem Matrix solution provides. These services apply to both BladeSystem and BladeSystem-based HP VirtualSystem infrastructures.

CloudSystem Matrix Conversion Services can be used in different combinations to create and/or expand a CloudSystem Matrix, allowing you to:

- Convert a single BladeSystem enclosure and BladeSystem equipment into an initial CloudSystem Matrix configuration
- Include additional enclosures during the conversion process
- Expand your existing CloudSystem at any time by converting and incorporating your BladeSystem enclosures

**NOTE:** For additional information, see:

http://h20195.www2.hp.com/V2/GetPDF.aspx/4AA3-9863ENw.pdf



### **HP CloudSystem Matrix**

#### **Warranty services**

The support provided for CloudSystem Matrix uplifts the standard BladeSystem warranty to include 24x7 4hr onsite response for Matrix hardware and 2 hr response for software. Matrix customers will have a system identifier for CloudSystem Matrix that, when provided to the call center by the customer, routes the call to a specially trained team that can expertly support CloudSystem Matrix specifically as well as the necessary software and firmware revisions to support it.

The HP CloudSystem Matrix infrastructure is covered by a global limited warranty and supported by HP Services and a worldwide network of HP Authorized Channel Partners. Hardware diagnostic support and repair is available for three years from date of purchase. Support for software and initial setup is available for 90 days from date of purchase. Additional support may be covered under the warranty or available for an additional fee.

- Offered for CloudSystem Matrix are "uplift" HP Care Pack Services options that extend warranty service period up to 4-, or 5- years across the entire hardware and software infrastructure from the following default included levels of warranty support:
  - Enclosure: Three-year, 24x7 (4 hour response) parts and labor, on-site limited global warranty. Certain restrictions and exclusions apply
    - Enclosure options: fans, power supplies, Onboard Administrator, covered with the enclosure warranty
    - HP Virtual Connect interconnects: 3 Year parts and labor, on-site regardless of the warranty period for the system in which they are installed
  - O HP Insight software: 3 Year 24 x 7 Technical Support and Update Service
  - HP Storage Fibre Channel switches have a maximum warranty period of one (1) year regardless of the warranty period for the system in which they are installed

**NOTE:** For additional information, see: http://www.hp.com/go/bladesystem and http://www.hp.com/services/insight.

### HP Matrix Operating Environment Support

HP Matrix Operating Environment includes three years of 24 x 7 HP Software Technical Support and Update Service. This service provides access to HP technical resources for help in resolving software implementation or operations problems. The service also provides access to software updates and reference manuals either in electronic form or on physical media as they are made available from HP.

With this service, HP CloudSystem Matrix users benefit from expedited problem resolution and proactive notification and delivery of software updates.

As part of your implementation service, HP services personnel or your authorized provider will activate your HP Software Technical Support and Update Service for Matrix OE at: <a href="http://www.hp.com/services/insight">http://www.hp.com/services/insight</a>.

Your Service Agreement Identifier (SAID) will be delivered to you after registration. After you have received your SAID, you can go to the software update manager (SUM) web page to view your contract online and elect electronic delivery (in addition to standard media-based updates). For more information about this service, see: http://www.hp.com/services/insight.

HP offers a number of software support services, many of which are provided to customers at no additional charge.

Join the Discussion at: http://www.itrc.hp.com



### **HP CloudSystem Matrix**

The HP Support Forum is a community-based, user supported tool for HP customers to participate in discussions amongst the customer community about HP products. For discussions related to HP Insight software, see the "Management Software and System Tools" area.

HP Worldwide Customer Service contact numbers are available at: http://www.hp.com/country/us/en/wwcontact.html.

# Extended Infrastructure

HP CloudSystem Matrix -- HP Matrix Operating Environment extends its software functionality beyond HP CloudSystem Matrix across all HP ProLiant and HP Integrity servers as well as any x86 3rd party servers which are supported by VMware, Microsoft HyperV and Red Hat KVM.

> CloudSystem Matrix support for this extended infrastructure includes key capabilities of HP Matrix Operating Environment such as designing, self-service portal with auto-provisioning for virtual environments and capacity planning, i.e. physical server deployment is not supported (Note: recovery management for virtual only is supported on HP rackmount servers and HP blade servers without Virtual Connect). All capabilities of HP Matrix Operating Environment are supported for HP BladeSystem servers with Virtual Connect.

NOTE: See the HP Matrix Operating Environment for ProLiant QuickSpecs for additional information: http://h18000.www1.hp.com/products/quickspecs/13050 div/13050 div.html (Worldwide)

CloudSystem Matrix for supported extended virtual machine managed nodes is listed in the HP Insight Software Support Matrix document for Matrix Operating Environment.

Customer support for Matrix extended infrastructure servers is handled the same way as HP Matrix Operating Environment standalone software. Matrix extended infrastructure is subject to the same software licensing requirements as Matrix Operating Environment.

NOTE: See the HP Matrix Operating Environment for ProLiant QuickSpecs for more details http://h18000.www1.hp.com/products/quickspecs/13050\_div/13050\_div.html (Worldwide)

#### **HP Financial Services**

To support customers' transition, HP Financial Services (HPFS) can help in a way that you may not have considered. HPFS can help you invest in your business while preserving precious capital.

For more information, contact your local HP Financial Services Representative. In the United States, call 1-888-277-5942. In Canada, dial 1-800-HP-LEASE. For more information please visit: www.hp.com/hpfinancialservices for links to HP Financial Services around the world.



### **HP CloudSystem Matrix**

### HP ProLiant Instant Capacity Program (U.S. only)

The ProLiant Instant Capacity program (U.S. only) provides cost-effective "just in time" inventory protection. ProLiant iCAP is designed to provide "ready to run" servers for immediate activation, while avoiding up-front costs.

- Supported servers include BladeSystem ProLiant (and ML/DL) servers deployed via Direct fulfillment
- Uses HP Systems Insight Manager, automated, billing and tracking process upon activation and consumption
- Servers can be pre-racked, pre-imaged, and tested in preparation of activation
- Amortize total blade infrastructure (rack, enclosure, power, interconnects) over the total number of blades
- Warranty commences once customer has been invoiced (title exchanges)
- Price captured at time of shipment
- Ability to reset target inventory levels in real time

### HP Utility Ready Computing on Matrix

HP Utility Ready Computing blades (URB) are pay-for-use infrastructure that resides at your site, billed monthly by HP based on metered power-on time, and transfers cost of blade servers and associated infrastructure from CapEx to OpEx in an alternative way from a traditional lease.

#### The URB Advantage:

- Aligning costs with utilization
- Reduce upfront expenses
- React instantly to changing demands
- Effective Chargeback mechanism
- And it's at your site, you maintain control!

With CloudSystem Matrix, customers can add Utility Ready Computing blades to their Matrix enclosures and leverage the benefits offered by utility ready computing.

**NOTE:** Customers cannot mix non-URC blades with URC blades same in same enclosure, they should be housed in separate enclosures.

**NOTE:** For additional information, please see:

http://h18000.www1.hp.com/products/blades/components/utility.html?jumpid=reg\_R1002\_USEN



### **HP CloudSystem Matrix**

# for Servers and Storage

Factory Express Portfolio For HP CloudSystem Matrix, HP Factory Express services are added if the EVA P6000 SAN or 3PAR is purchased with the CloudSystem Matrix Starter Kit. If other custom requirements or intents are required for a given customer's CloudSystem Matrix order, Factory Express capabilities may also be called upon. HP Factory Express offers configuration, customization, integration and deployment services for HP servers and storage products. Customers can choose how their factory solutions are built, tested, integrated, shipped and deployed.

> Factory Express offers service packages for simple configuration, racking, installation, complex configuration and design services as well as individual factory services, such as image loading, asset tagging and custom packaging. HP products supported through Factory Express include: a wide array of servers and storage: HP Integrity servers, HP ProLiant servers, HP ProLiant & Integrity c-Class BladeSystem server blades, HP 9000 servers as well as the MSAxxxx, VA7xxx, EVA, and XP storage products, rackable tape libraries and configurable network switches.

For more information on Factory Express services please contact your sales representative or go to: http://www.hp.com/go/factory-express

### **HP Simple Configurator**

SCE is a guided self service tool to help sales and non technical people provide customers with initial configurations in 3 to 5 minutes. You may then send the configuration on for configuration help, or use in your existing ordering processes. If you require "custom" rack configuration or configuration for products not available in SCE, please contact HP's Customer Business Center or an Authorized Partner for assistance. http://www.hp.com/products/configurator

### **Rack Airflow** Requirements

#### **HP rack cabinets**

The increasing power of new high-performance processor technology requires increased cooling efficiency for rack-mounted servers. The HP 10000 G2 Series racks provide enhanced airflow for maximum cooling, allowing these racks to be fully loaded with servers using the latest processors.

NOTE: For operation with the DC Input Module the HP 1200mm deep rack is required to allow DC power cabling to be installed

CAUTION: CloudSystem Matrix infrastructures are best fulfilled with HP racks. However, if a third-party rack is used, observe the following additional requirements to ensure adequate airflow and to prevent damage to the equipment:

- Front and rear doors: If your 42U server rack includes closing front and rear doors, you must allow 830 square inches (5,350 sq cm) of holes evenly distributed from top to bottom to permit adequate airflow (equivalent to a required 64 percent open area for ventilation).
- The clearance from face of rack to inside of the front door needs to be a minimum of 1.75".
- Side: The clearance between the installed rack component and the side panels of the rack needs to be a minimum of 2.75 inches (7 cm).
- Depth: a minimum of 39.4 inches (1000mm) for AC power, 47 inches (1200mm) for DC power input
- Adjustable rack rails are shipped with each enclosure:
  - Minimum rail length: 25 inches (635mm)
  - Maximum rail length: 34 inches (864mm)

**CAUTION:** Always use blanking panels to fill all remaining empty front panel U-spaces in the rack. This arrangement ensures proper airflow. Using a rack without blanking panels will result in improper cooling that can lead to thermal damage.



Ordering CloudSystem Matrix

# Configuration Information Factory Integrated Models - HP CloudSystem Matrix - Starter Kit

**NOTE:** This section lists the required steps for ordering a HP CloudSystem Matrix.

NOTE: All HP CloudSystem Matrix infrastructure ships with licensed disaster recovery protection for both physical and virtual servers, in coordination with data replication provided by EVA or XP Continuous Access software. Disaster recovery protection can be achieved by implementing a secondary infrastructure at a remote location, and enabling storage replication between the two sites.

NOTE: To ensure only valid configurations are ordered, HP recommends the use of an HP approved configurator or contact your local sales representative for additional information on product offerings and requirements.

**NOTE:** FIO indicates that this option is a Factory Integrated Option.

# Step 1: Select HP Intelligent Series Rack (Recommended, per notes immediately below)

**NOTE:** For additional HP Rack information please visit:

http://h18004.www1.hp.com/products/servers/proliantstorage/racks/intelligentseries/index.html

**NOTE:** For additional Rack Options please see the "Additional Options" section of this QuickSpecs.

**NOTE:** The Starter Kit is recommended to be ordered with an HP rack. When not ordering with a rack, it is necessary for the customer to rack any CloudSystem Matrix enclosures in a rack prior to HP arriving onsite to complete the CloudSystem Matrix Implementation Service. You may purchase the HP Install c7000 Enclosure and Server Build Service to assist with onsite racking and cabling of CloudSystem Matrix enclosures into a rack. See the "HP Care Pack services" section later in this document for the part numbers.

#### **HP Rack Series HP Intelligent Series racks**

HP 642 1075mm Shock Intelligent Series Rack	BW904A
HP 642 1075mm Pallet Intelligent Series Rack	BW903A
HP 642 1200mm Shock Intelligent Series Rack	BW908A
HP 647 1075mm Shock Intelligent Series Rack	BW912A
HP 647 1200mm Shock Intelligent Series Rack	BW914A
HP 642 1200mm Pallet Intelligent Series Rack	BW907A
HP 647 1075mm Pallet Intelligent Series Rack	BW911A
HP 647 1200mm Pallet Intelligent Series Rack	BW913A

**NOTE:** Please see the QuickSpecs for Technical Specifications and additional

information:

http://h18004.www1.hp.com/products/quickspecs/14223 div/14223 div.html

(Worldwide)

**NOTE:** For additional information regarding Rack Cabinets, please see the following

URL: http://www.hp.com/go/rackandpower.

# Step 2: Select Required Configurable HP CloudSystem Matrix Starter Kit (Choose one of the following from each list unless otherwise noted)

**Starter Kit** 

HP CloudSystem Matrix NOTE: Starter Kit default components means HP ordering systems will default these selections when any unique HP CloudSystem Matrix part number is entered. The default selections can be changed to meet customer needs.

**NOTE:** The Starter Kit does not include a central management server or CMS (see

BladeSystem c-Class server blades section below for CMS server).

**Hardware Components** 

HP CloudSystem Matrix Kit for ProLiant with 3 year 24x7 Support

708919-B21



# Ordering CloudSystem Matrix

**NOTE:** The configurable starter kit can be defined as either Starter or Expansion Kit with applicable services applied appropriately when configured.

HP CloudSystem Matrix Modular Kit (Hardware Components) includes:

- HP BladeSystem c7000 enclosure and 10 fans
- HP BladeSystem c7000 Onboard Administrator with KVM (keyboard, video, mouse) option, redundant pair

HP Virtual Connect Option (required choice of one):

- HP Virtual Connect FlexFabric 10Gb 24-port Module, redundant pair
- HP Virtual Connect Flex-10 10GB 24-port Module, redundant pair with HP Virtual Connect 8Gb 24-port Fibre Channel Module, redundant pair
- HP Virtual Connect Flex-10/10D 30-port Module, redundant pair with HP Virtual Connect 8Gb 24-port Fibre Channel Module, redundant pair

c7000 Power Option (required choice of one):

- Single phase (QTY of 6)
- 3-Phase (QTY of 6)
- DC Power (QTY of 6)

HP Matrix OE Software (required choice of one)

- Matrix Operating Environment 16-server license, 3 year 24/7 support and updates
- Matrix Operating Environment 8-server license, 3 year 24/7 support and updates

**NOTE:** Additional Matrix OE licenses may be purchased separately.,

**NOTE:** See the HP Matrix Operating Environment for ProLiant QuickSpecs for additional information:

http://h18000.www1.hp.com/products/quickspecs/13050\_div/13050\_div.html (Worldwide)

### **NOTE:** Following are the VC FlexFabric transceiver/SFP options.

HP BladeSystem c-Class 10Gb Short Range Small Form-Factor Pluggable Option	455883-B21
HP BladeSystem c-Class 10Gb Long Range Small Form-Factor Pluggable Option	455886-B21
HP BladeSystem c-Class 10Gb Long Range Mode Small Form-Factor Pluggable Option	455889-B21
HP BLc Virtual Connect 1Gb SX Small Form Factor Pluggable Option Kit	453151-B21
HP BLc Virtual Connect 1Gb RJ-45 Small Form Factor Pluggable Option Kit	453154-B21
HP 8Gb Shortwave B-series Fibre Channel 1 Pack SFP+ Transceiver	AJ716B
HP 8Gb Long Wave B-series 10km Fibre Channel 1 Pack SFP+ Transceiver	AJ717A
HP 8Gb Short Wave Fibre Channel SFP+ 1 Pack	AJ718A

**NOTE:** Following are the VC Flex-10 10Gb Ethernet module transceiver/SFP options.

#### **Software Licenses and media**

HP Matrix Operating Environment SW for 16 Server and VCEM for c7000 Enclosure with

BD683B

3yr 24x7 Support

BD683B



# Ordering CloudSystem Matrix

HP Matrix Operating Environment SW for 8 Server and VCEM for c7000 Enclosure with 3yr 24x7 Support

BD578B

**NOTE:** One (1) entitlement order number is provided.

**NOTE:** If the ordering system default of 3 years Technical Support and Update Service is rejected or not selected, the basic 1 year Technical Support and Update Service will apply.

**NOTE:** The management software licenses packaged with HP CloudSystem Matrix provide licensing to manage HP ProLiant c-Class server blades only, except for Virtual Connect Enterprise Manager software (VCEM) as this is licensed to the actual BladeSystem c7000 enclosure. HP Integrity c-Class server blades require separate licensing. HP-UX customers should order licenses for the HP-UX 11i v3 Virtual Server Environment OE (VSE-OE) or HP-UX 11i v3 Data Center OE (DC-OE) (see: www.hp.com/go/hpux).

#### **Implementation Service**

HP Implementation service for the CloudSystem Matrix Starter Kit HP CloudSystem Matrix Starter Kit - Implementation Service, Flexible UK831E

HA115A1-5NL

**NOTE:** Includes the installation & configuration of any Matrix Expansion Kit included in the order.

1

Central Management Server HP CloudSystem Matrix Central Management Svr based DL360p Gen8 32G 2P Server 3y 24x7 Support

666224-B21

**NOTE:** This is the default part number for the Matrix central management server (CMS), to host the management software. It may be substituted with another server configured per notes below and per CMS sizing, scalability, and redundancy preferences.

HP ProLiant DL360p Gen8 CMS server (PN 666224-B21) is configured as follows:

- Dual processors Intel® Xeon® E5-2640 processor
- 32 GB (4 x 8GB) 1Rx4 PC3-12800R-11 Kit Registered DIMMs
- HP P-Series Smart Array 1GB Flash Based Write Cache for P-series
- FlexFabric 10Gb 2P 554FLR-SFP+ Adapter Ethernet 1Gb 4-port 331T Adapter
- 2x HP 300GB 6G SAS 15K 2.5in SC ENT HDDs
- HP 82Q 8Gb Dual Port PCI-e Fibre Channel Host Bus Adapter
- HP 9.5mm SATA JB DVDRW Optical Drive
- HP DL360 3 Year, 24x7 4 Hour Response Hardware support
- HP Insight Control Software (with 3 Year, 24x7 hardware and software support)

**NOTE:** Considerations for Central Management Server (CMS) - choice of rack-mount or blade server: HP offers a choice of rack-mounted ProLiant server (DL or ML) as central management server host for HP CloudSystem Matrix. HP recommends the rack-mounted ProLiant DL360p Gen8 as the CMS host (see configuration below) for those customers who desire to use all available and licensed enclosure blade bays for managed target blades and workloads. When multiple management server hosts are required for scalability and high availability or hosting partner management software, multiple ProLiant DL/ML servers or server blades (or even a combination of blade or rack-mounted servers) can be installed and configured to work together to manage the CloudSystem Matrix environment.

This CMS will be devoted to running the CloudSystem Matrix management software; other management software such as VMware vCenter Server should be installed on a separate server.

### Ordering CloudSystem Matrix

**NOTE:** Larger environments may warrant having multiple CMS servers for these reasons: scalability, high availability of the management server and data, and separation of database or management components for performance or security access reasons.

NOTE: If the recommended HP ProLiant DL360p Gen8 configuration above is not purchased, the customer agrees to supply or purchase other HP ProLiant rack-mount server(s) or HP ProLiant server blade(s) that meet the requirements. See also the CMS requirements in this Insight Management Support Matrix Chapter 2 "Central Management Server Requirements" for more information:

http://bizsupport2.austin.hp.com/bc/docs/support/SupportManual/ c03341309/c03341309.pdf

**NOTE:** This CMS should be implemented on a 64-bit Windows operating system. (see Matrix compatibility chart at http://www.hp.com/go/matrixcompatibility)

#### Target server blades

**NOTE:** It is highly recommended that at least four (4) additional HP ProLiant c-Class blades be ordered with each Starter Kit, because the Onsite Implementation Service includes provisioning of up to four (4) HP ProLiant blades, two of which are directly provisioned as physical servers and two of which are virtual machine hosts. See separate section on "CloudSystem Matrix Starter Kit Implementation Service" for details. All shipping HP ProLiant c-Class blades are supported except the HP ProLiant BL2x220c server blades and workstation blades.

**NOTE:** For server blade information, please visit:

http://h18000.www1.hp.com/products/quickspecs/division/12534.html

NOTE: HP ProLiant server blades should be configured to connect via the Virtual Connect modules included in the CloudSystem Matrix kits. See the sections below on FlexibleLOM and Mezzanine options for further details.

### **HP Integrity Servers**

**NOTE:** All shipping HP Integrity c-Class blades are supported when configured with Integrity software products. For additional server blade information please visit: http://h18004.www1.hp.com/products/quickspecs/division/division.html#12391.

**NOTE:** The management software licenses packaged with HP CloudSystem Matrix provide licensing to manage HP ProLiant c-Class server blades and Virtual Connect Enterprise Manager software (VCEM) which is licensed to the BladeSystem c7000 Enclosure. HP Integrity c-Class server blades require separate licensing (except for VCEM software). HP-UX customers should order licenses for the HP-UX 11i v3 Virtual Server Environment OE (VSE-OE) or HP-UX 11i v3 Data Center OE (DC-OE) For additional information, please visit: www.hp.com/go/hpux. Please refer to ordering information for Integrity Matrix at: www.hp.com/go/matrix.

KVM Management Server To utilize management of KMV hosts and guests an additional, dedicated management server is required. This KVM management server will be connected to and managed by, via network, the Matrix Central Management Server (listed above). Installation and configuration of the KVM Management Server requires that an additional 3 Implementation days (HK928A1) to be added to the standard CloudSystem Matrix installation offering.

> NOTE: Specific hardware and software configuration guidelines for the KVM Management Server can be found within the HP Insight Management Support Matrix, which can be located within the document list at

### Ordering CloudSystem Matrix

### http://h18013.www1.hp.com/products/servers/management/unified/infolibrary\_ic.html

#### **KVM Managed Hosts**

CloudSystem Matrix supports KVM managed hosts on servers that are generally supported by Matrix. Specifically, they can be within Matrix enclosures or ProLiant DL or SL servers. ProLiant blades must be housed in either the Matrix Starter or Expansion Kit. The KVM managed hosts may be contained in the same enclosure as other non-KVM hypervisor hosts, or a separate enclosure. The supported KVM blade host must have the following minimum configuration:

NOTE: Specific hardware and software configuration guidelines for the KVM Managed Hosts can be found within the HP Insight Management Support Matrix, which can be located at

http://h18013.www1.hp.com/products/servers/management/unified/infolibrary\_ic.html

# **Federated Central CloudSystem Matrix**

To scale beyond a single CloudSystem central management server (CMS) server node Management Servers for limits (physical+virtual), a federated CMS model has been developed.

> For more information on CloudSystem Matrix federated CMS implementations please refer to: http://h20195.www2.hp.com/V2/GetDocument.aspx?docname=4AA3-4721ENW&cc=us&lc=en

> HP requires the following components when implementing a federated CMS solution:

- Additional CMS servers HP recommends HP CloudSystem Matrix Central Mgmt Svr based on DL360p Gen8, 32GB, 2P Server (PN 66224-B21) as each CMS when adding additional CloudSystem Matrix management servers. See Central Management Server section in this document for more information about this configuration.
- HP Insight Control license on each CloudSystem Matrix CMS server. NOTE: The above server (PN 66224-B21) includes a license for Insight Control.
- CloudSystem Matrix Implementation and Startup services for each additional CMS. Please see the Services section below in this QuickSpecs for additional details.

**NOTE:** If installation is using KVM managed nodes in a federated CMS configuration, the KVM management server must be managed by the top-level Matrix CMS.

HP Interconnect Options NOTE: The Virtual Connect interconnect modules that are built in to the Starter and Expansion kits are not removable. Interconnect bays 3 and 4 are available for additional Virtual Connect (VC) FlexFabric modules in HP CloudSystem Matrix with FlexFabric Starter and Expansion kits. Additional supported interconnected options may be added to the remaining available interconnect bays (bays 5/6 and 7/8).

> **NOTE:** HP Virtual Connect FlexFabric 10Gb/24-port Modules should not be added to existing CloudSystem Matrix c7000 enclosures that are using HP Virtual Connect Flex-10 10Gb Ethernet modules and HP Virtual Connect 8Gb 24-Port FC Modules for BladeSystem c-Class. Mixing of Virtual Connect FlexFabric and non-FlexFabric legacy Virtual Connect modules is not permitted.

NOTE: For supported CloudSystem Matrix interconnect options, see the Compatibility chart at: http://www.hp.com/go/matrixcompatibility.

**NOTE:** For HP BladeSystem c-Class Interconnect and Mezzanine Components please visit: http://h18004.www1.hp.com/products/blades/components/c-class-interconnects.html http://h18004.www1.hp.com/products/blades/components/c-class-adapters.html

708919-B21

# QuickSpecs

### Ordering CloudSystem Matrix

# Step 3: Select HP CloudSystem Matrix Expansion Kits

HP CloudSystem Matrix Expansion Kit

**NOTE:** Add additional Expansion Kits as your CloudSystem Matrix environments requires or on an as-needed basis.

**NOTE:** Expansion Kits purchased must be co-located with the Starter Kit(s) to which they are connecting.

**NOTE:** Add HP server blades and other recommended options to the Expansion Kit as desired. Depending on quantity of Expansion Kits purchased, additional racks, storage arrays, and other options may also be warranted.

**NOTE:** Refer to the HP CloudSystem Matrix compatibility chart at: http://www.hp.com/go/matrixcompatibility for details on supported options, operating systems, etc.

### Hardware plus software licenses

HP CloudSystem Matrix Kit for ProLiant with 3 year 24x7 Support **NOTE:** The configurable starter kit can be defined as either Starter or Expansion Kit with appropriate services applied appropriately when configured.

HP CloudSystem Matrix Modular Kit (Hardware Components) includes:

- HP BladeSystem c7000 enclosure and 10 fans
- HP BladeSystem c7000 Onboard Administrator with KVM option, redundant pair

HP Virtual Connect Option (required choice of one):

- HP Virtual Connect FlexFabric 10Gb 24-port Module, redundant pair
- HP Virtual Connect Flex-10 10GB 24-port Module, redundant pair with HP Virtual Connect 8Gb 24-port Fibre Channel Module, redundant pair
- HP Virtual Connect Flex-10/10D 30-port Module, redundant pair with HP Virtual Connect 8Gb 24-port Fibre Channel Module, redundant pair

c7000 Power Option (required choice of one):

- Single phase (QTY of 6)
- 3-Phase (QTY of 6)
- DC Power (QTY of 6)

HP Matrix OE Software (required choice of one)

- Matrix Operating Environment 16-server license, 3 year 24/7 support and updates
- Matrix Operating Environment 8-server license, 3 year 24/7 support and updates

**NOTE:** Additional Matrix OE licenses may be purchased separately. ,

**NOTE:** See the HP Matrix Operating Environment for ProLiant QuickSpecs for additional information:

http://h18000.www1.hp.com/products/quickspecs/13050\_div/13050\_div.html (Worldwide)

**NOTE:** Following are the VC FlexFabric transceiver/SFP options.

HP BladeSystem c-Class 10Gb Short Range Small Form-Factor Pluggable Option	455883-B21
HP BladeSystem c-Class 10Gb Long Range Small Form-Factor Pluggable Option	455886-B21
HP BladeSystem c-Class 10Gb Long Range Mode Small Form-Factor Pluggable Option	455889-B21
HP BLc Virtual Connect 1Gb SX Small Form Factor Pluggable Option Kit	453151-B21



### Ordering CloudSystem Matrix

<b>NOTE:</b> Following are the VC Flex-10 10Gb Ethernet module transceiver/SFP options.	
HP 8Gb Long Wave B-series 10km Fibre Channel 1 Pack SFP+ Transceiver	AJ717A
HP 8Gb Shortwave B-series Fibre Channel 1 Pack SFP+ Transceiver	AJ716B
HP BLc Virtual Connect 1Gb RJ-45 Small Form Factor Pluggable Option Kit	453154-B21

HP BladeSystem c-Class 10Gb Short Range Small Form-Factor Pluggable Option	455883-B21
HP BladeSystem c-Class 10Gb Long Range Small Form-Factor Pluggable Option	455886-B21
HP BladeSystem c-Class 10Gb Long Range Mode Small Form-Factor Pluggable Option	455889-B21
HP BLc Virtual Connect 1Gb SX Small Form Factor Pluggable Option Kit	453151-B21
HP BLc Virtual Connect 1Gb RJ-45 Small Form Factor Pluggable Option Kit	453154-B21

#### **Implementation Service**

HP Implementation service for the CloudSystem Matrix Expansion Kit

UU959E

HP CloudSystem Expansion Kit - Implementation Service, Flexible

HA115A1-5P9

**NOTE:** The Matrix Expansion Kit Integration Implementation Service is required for any purchased Expansion Kit being added to an existing Matrix environment. The Matrix Expansion Kit Integration Service supports the integration of up to four Matrix Expansion Kits into the existing Matrix environment.

# Step 4: Select Recommended options for HP CloudSystem Matrix Kits

**NOTE:** Supported options may be added to the Starter or Expansion Kit as desired.

**NOTE:** For additional options, please refer to the "Additional Options" section below. For additional blade enclosures, interconnect options, and power subsystem options, please refer to the following QuickSpecs:

HP BladeSystem c7000 Enclosure QuickSpecs:

http://h18000.www1.hp.com/products/quickspecs/12810\_div/12810\_div.html

and HP BladeSystem c-Class Interconnect and Mezzanine Components:

http://h18004.www1.hp.com/products/blades/components/c-class-interconnects.html http://h18004.www1.hp.com/products/blades/components/c-class-adapters.html

# BladeSystem c-Class target server blades

#### **HP ProLiant server blades**

**NOTE:** All shipping HP ProLiant c-Class blades are supported except the HP ProLiant BL2x220c server blades and workstation blades. For server blade information, please visit: http://h18000.www1.hp.com/products/quickspecs/division/12534.html

**NOTE:** It is highly recommended that at least four (4) additional HP ProLiant c-Class blades be ordered with each Starter Kit, because the Onsite Implementation Service includes provisioning of up to four (4) HP ProLiant blades, two of which are directly provisioned as physical servers and two of which are virtual machine hosts. See separate section on "CloudSystem Matrix Starter Kit Implementation Service" for details.

**NOTE:** HP ProLiant server blades should be configured to connect via the Virtual Connect modules included in the CloudSystem Matrix kits. See the section below on Mezzanine options for further details.

**NOTE:** The HP BladeSystem c7000 Enclosure holds up to 16 half-height blades. Server blanks will be shipped in all empty bays.

#### **HP Integrity Servers**

**NOTE:** All shipping HP Integrity c-Class blades are supported when configured with



### Ordering CloudSystem Matrix

Integrity software products. For additional server blade information please visit: http://h18004.www1.hp.com/products/quickspecs/division/division.html#12391. **NOTE:** The management software licenses packaged with HP CloudSystem Matrix

**NOTE:** The management software licenses packaged with HP CloudSystem Matrix provide licensing to manage HP ProLiant c-Class server blades and Virtual Connect Enterprise Manager software (VCEM) which is licensed to the BladeSystem c7000 Enclosure. HP Integrity c-Class server blades require separate licensing (except for VCEM software). HP-UX customers should order licenses for the HP-UX 11i v3 Virtual Server Environment OE (VSE-OE) or HP-UX 11i v3 Data Center OE (DC-OE) For additional information, please visit: www.hp.com/go/hpux. Please refer to ordering information for Integrity Matrix at: www.hp.com/go/matrix.

### **Interconnect options**

**NOTE:** The Virtual Connect interconnect modules that are built in to the Starter and Expansion kits are not removable. Interconnect bays 3 and 4 are available for additional Virtual Connect (VC) FlexFabric modules in HP CloudSystem Matrix with FlexFabric Starter and Expansion kits. Additional supported interconnected options may be added to the remaining available interconnect bays (bays 5/6 and 7/8).

**NOTE:** HP Virtual Connect FlexFabric 10Gb/24-port Modules should not be added to existing CloudSystem Matrix c7000 enclosures that are using HP Virtual Connect Flex-10 10Gb Ethernet modules and HP Virtual Connect 8Gb 24-Port FC Modules for BladeSystem c-Class. Mixing of Virtual Connect FlexFabric and non-FlexFabric legacy Virtual Connect modules is not permitted.

**NOTE:** For supported CloudSystem Matrix interconnect options, see the Compatibility Chart at: http://www.hp.com/go/matrix.

**NOTE:** For HP BladeSystem c-Class Interconnect and Mezzanine Components: http://h18004.www1.hp.com/products/blades/components/c-class-interconnects.html

http://h18004.www1.hp.com/products/blades/components/c-class-adapters.html

### **HP Networking**

**NOTE:** For servers that require one FlexibleLOM to be installed in the FlexibleLOM connector. All FlexibleLOMs are dual port: One port is routed to interconnect module bay 1 and the other to bay 2. For supported CloudSystem Matrix FlexibleLOM options, see the Compatibility chart at: http://www.hp.com/go/matrixcompatibility.

#### 10Gb FlexibleLOM Adapters

HP FlexFabric 10Gb 2-port 554FLB FIO Adapter	684212-B21
HP Flex-10 10Gb 2-port 530FLB FIO Adapter	684211-B21

**NOTE:** Flex-10 adapters are compatible with FlexFabric, but are limited to Flex-10 functionality only. Do not configure Flex-10 adapters into c-Class server blades in any CloudSystem Matrix FlexFabric kit.

### **Mezzanine Options**

**NOTE:** For supported CloudSystem Matrix mezzanine options, see the Compatibility chart at: http://www.hp.com/go/matrixcompatibility.

### **8Gb Fibre Channel Mezzanines**

HP LPe1205A 8Gb Fibre Channel Host Bus Adapter for BladeSystem c-Class	659818-B21
HP QMH2572 8Gb Fibre Channel Host Bus Adapter for BladeSystem c-Class	651281-B21
Emulex LPe1205 8Gb Fibre Channel Host Bus Adapter for c-Class BladeSystem	456972-B21
QLogic QMH2562 8Gb Fibre Channel Host Bus Adapter for c-Class BladeSystem	451871-B21

**NOTE:** A Fibre Channel host bus adapter card is required for each server blade connecting to a HP Virtual Connect 8Gb 24-Port Fibre Channel Module for c-Class BladeSystem in bays 3-4 (i.e. for all blades in a Matrix with Flex-10 Starter or Expansion kit).

# Ordering CloudSystem Matrix

HP FlexFabric 10Gb 2-port 554M Adapter	647590-B21
HP NC553m 10Gb 2-port FlexFabric Adapter	613431-B21
HP BLc NC551m Dual Port FlexFabric 10Gb Converged Network Adapter	580151-B21

**NOTE:** Required for each server blade connecting to a VC FlexFabric module in bays 3-4 (i.e. when a Matrix with FlexFabric Starter or Expansion kit is purchased with additional FlexFabric modules).

Support Plus 24 options for CloudSystem Matrix Starter Kit **NOTE:** 3-year Support Plus 24 for the entire CloudSystem Matrix Starter Kit hardware and software (default selection). This Support Plus 24 raises the support levels of all the Matrix components uniformly up to 3 years for easier tracking of warranty support.

Proactive Select - 3 year 24x7 30 credits per year, Flexible	HG921A3#12L
4 year 24x7 BL Matrix Software Support, Flexible	HA107A4#9K2
5 year 24x7 BL Matrix Software Support, Flexible	HA107A5#9K2
Support Plus 24 - 4 year Support Plus 24 BLc Matrix Software Support, Flexible	HA110A4#9K2
Support Plus 24 - 5 year Support Plus 24 BLc Matrix Software Support, Flexible	HA110A5#9K2
Proactive 24 - 4 year Support Plus 24 BLc Matrix Software Support, Flexible	HA111A4#9K2
Proactive 24 - 5 year Support Plus 24 BLc Matrix Software Support, Flexible	HA111A5#9K2
Critical Service - 3 year Support Plus 24 BLc Matrix Software Support, Flexible	HA112A3#9K2
Critical Service - 4 year Support Plus 24 BLc Matrix Software Support, Flexible	HA112A4#9K2
Critical Service - 5 year Support Plus 24 BLc Matrix Software Support, Flexible	HA112A5#9K2
Critical Service - 4 year Support Plus 24 BLc Matrix Software Support, Flexible	HA112A4#9K2
Critical Service - 5 year Support Plus 24 BLc Matrix Software Support, Flexible	HA112A5#9K2

Support Plus 24 options for CloudSystem Matrix Expansion Kit **NOTE:** 3-, 4-, and 5-year Support Plus 24 Care Pack uplifts are available for the entire CloudSystem Matrix Starter Kit hardware and software. Support Plus 24 raises the support levels of all the Matrix components uniformly up to 3-5 years for easier tracking of warranty support.

HP 4 year Support Plus24 BLc7000 Matrix Expansion Service	UM860E
HP 5 year Support Plus24 BLc7000 Matrix Expansion Service	UM861E
4 year Support Plus 24 BLc Matrix Expansion Kit Support, Flexible	HA110A4#9K1
5 year Support Plus 24 BLc Matrix Expansion Kit Support, Flexible	HA110A5#9K1
Proactive 24 - 4 year Support Plus 24 BLc Matrix Expansion Kit Support, Flexible	HA111A4#9K1
Proactive 24 - 5 year Support Plus 24 BLc Matrix Expansion Kit Support, Flexible	HA111A5#9K1
Critical Service - 3 year Support Plus 24 BLc Matrix Expansion Kit Support, Flexible	HA112A3#9K1
Critical Service - 4 year Support Plus 24 BLc Matrix Expansion Kit Support, Flexible	HA112A4#9K1
Critical Service - 5 year Support Plus 24 BLc Matrix Expansion Kit Support, Flexible	HA112A5#9K1
24x7 4hr HW Support - 4 year Support Plus 24 BLc Matrix Expansion Kit Support, Flexible	HA104A4#9K1
24x7 4hr HW Support - 5 year Support Plus 24 BLc Matrix Expansion Kit Support, Flexible	HA104A5#9K1
24x7 SW Support - 4 year Support Plus 24 BLc Matrix Expansion Kit Support, Flexible	HA107A4#9K1
24x7 SW Support - 4 year Support Plus 24 BLc Matrix Expansion Kit Support, Flexible	HA107A5#9K1

VMware vSphere Enterprise Plus licenses for CloudSystem Matrix

# **Ordering CloudSystem Matrix**

П	r	Δ	n	c	n	a

**NOTE:** Buy one per CloudSystem Matrix Starter/Expansion kit (supports up to 32 processor sockets).

VMware vSphere Enterprise Plus 32P 3yr 24x7 No Media License

VMware vSphere Installation & Startup Enterprise Service, Flexible

HA124A1#5NS

HP Installation and Startup of Vmware Vsphere Enterprise or Enterprise Plus

UK837E

#### VMware vCenter Server Standard for vSphere

VMware vCenter Standard for vSphere 1yr No Media License 571780-B21 **NOTE:** 4.0 here refers to vSphere, not ESX 4.0. Reference the Matrix compatibility chart

at: http://www.hp.com/go/matrixcompatibility for the latest supported ESX versions.

NOTE: vCenter is licensed per instance (one needed per management domain).

NOTE: This does not include VMware vCenter for vSphere implementation services,

which may be purchased separately.

### VMware vSphere Enterprise Plus individual licenses, per processor socket

VMware vSphere Enterprise Plus 1P 1yr 9x5 No Media License 571774-B21 **NOTE:** 4.0 here refers to vSphere, not ESX 4.0. Reference the Matrix compatibility chart

at: http://www.hp.com/go/matrixcompatibility for the latest supported ESX versions.

NOTE: This 4.0 license can be used with prior ESX versions, for example, ESX 3.5.

NOTE: Includes technical support and updates for 1 year. For more information, see:

http://h18006.www1.hp.com/products/servers/software/vmware/index.html **NOTE:** One instance of VMware vCenter Server (see below) is required to enable vSphere features such as VMware VMotion, VMware Distributed Resource Scheduler, and more.

#### Microsoft Windows Server 2008 with Hyper-V licenses

Microsoft Windows 2008 Server Standard Edition 5CAL Factory Integrated Not Preinstalled Software 468721-B21

Windows Server 2008 Enterprise Edition OS Not Pre-Installed, FIO (includes 4 Hyper-V 468723-B21 licenses)

# HP P6300 EVA (factory integrated)

P6300 EVA Factory Integrated Starter Kit with (8) 600GB 10K SFF drives **NOTE:** This kit is only for Factory Integration and requires the #0D1option.

- HP P6300 EVA (8) 600GB 10K SFF SAS Factory Integrated Starter Kit
   NOTE: Order additional 600GB 10K RPM SFF SAS disk drives as needed to add capacity
- P6000 Command View/ABM installed with restore CD
   NOTE: P6000 SmartStart software, containing P6000 Command View/SBM software, either on a CD or an e-copy, if needed, can be ordered separately
- P6300 Unlimited Command View LTU
- XCS v10.x Firmware installed with restore CD

#### **HP P6300 EVA**

#### **Additional Components**

HP 8/40 Power Pack+ (24) Full Fabric Ports Enabled SAN Switch

HP 8/40 Base (24) Full Fabric Ports Enabled SAN Switch

HP 8/24 Base (16) Full Fabric Ports Enabled SAN Switch

AM868A

AM868A

**NOTE:** Required to connect the blade enclosure to the EVA, if customer needs a top of rack B-series SAN switch.

HP 8/20q Fibre Channel 8-ports Active Switch AQ233A
HP 8/20q Fibre Channel Switch AK242A

AP891A

# Ordering CloudSystem Matrix

HP SN6000 Stackable 8Gb 24-port Single Power Fibre Channel Switch	AW575A
HP SN6000 Stackable 8Gb 24-port Dual Power Fibre Channel Switch	AW576A
HP SN6000 Stackable 12-port Single Power FC Switch	BK780A

NOTE: Required to connect the blade enclosure to the EVA, if customer needs an Hseries SAN switch (top of rack).

### **Optional Components**

HP CP 3Y Support Plus 24	HA110A3
HP CP Installation & Startup	HA114A1
HP CP Tech Installation and Startup	HA124A1
HP Enterprise Virtual Array Loopback Connector	AJ706A
HP P6000 SmartStart V3.4 E-Media Kit	T5505HAE
HP LC to LC Multi-mode OM3 2-Fiber 5.0m 1-Pack Fiber Optic Cable	AJ836A

**HP Virtualized SAN NOTE:** Optional iSCSI storage solutions, including the following.

> HP P4300 G2 7.2TB SAS Starter SAN Solution **BK716A** HP P4500 G2 14.4TB SAS Virtualization SAN Solution **BQ888A**

**HP Rack Signal Cable Interconnect Service Factory Express** 

HA865A1 **NOTE:** Required selection when storage or switching is Factory integrated in the same

rack.

# **Step 5: Choose Additional Options for Factory Integration**

**Power Distribution Units NOTE:** PDUs must be ordered in pairs for AC Feed redundancy.

#### **HP Monitored Power Distribution Units**

NOTE: 411/011 assumptions benefits a division of with the contribution of few 10000 C2 and	
Modular PDUs 1U/OU (Up to 28 outlets)	
HP 22kVA 32A Single Input Three Phase INTL Monitored Power Distribution Unit	AF917A
HP 7.3kVA 32A Single Input Three Phase INTL Intelligent Modular Power Distribution Unit	AF536A
HP 17.3kVA 48A Single Input Three Phase NA/JP Monitored Power Distribution Unit	AF916A

NOTE: 1U/OU mounting brackets shipped with the unit (optimized for 10000 G2 and 9000 series racks).

HP 17.3kVA 48A Three Phase NA/JP Modular Power Distribution Unit	AF511A
HP 22kVA 32A Three Phase INTL Core Modular Power Distribution Unit	AF518A
HP 8.6kVA 24A Three Phase NA/JP Modular Power Distribution Unit	AF512A
HP 11kVA 16A Three Phase INTL Modular Power Distribution Unit	AF513A
HP 8.3kVA 40A High Voltage NA/JP Core Modular Power Distribution Unit	252663-D75
HP 9.2kVA 40A High Voltage INTL Core Modular Power Distribution Unit	252663-B34
HP 7.3kVA 32A High Voltage INTL Core Modular Power Distribution Unit	252663-B33
HP 4.9kVA 24A High Voltage NA/JP Core Modular Power Distribution Unit	252663-D74

NOTE: The Core Only Modular Power Distribution Unit Kits excludes the extension bars as they are not required with the HP BladeSystem.

HP Two C13 PDU Extension Bar AF500A

448018-B21

# QuickSpecs

### Ordering CloudSystem Matrix

**NOTE:** Each extension bar has a C19 input and 7 C13 receptacles. The option is ideal for model S348, and, model S332, which both have only C19 outlets (12) and for all Core Only Modular PDUs.

**HP PCI expansion blades** 

**HP BLc PCI Expansion Blade** 

**NOTE:** Please see the QuickSpecs for Technical Specifications and additional

information:

http://h18000.www1.hp.com/products/quickspecs/12753\_div/12753\_div.html

(Worldwide)

HP BL c-Class SB40c PCI Express Mezzanine Pass Thru Option Kit 431643-B21

**Signal Cables Optical Cables** 

> HP LC to LC Multi-mode OM3 2-Fiber 0.5m 1-Pack Fiber Optic Cable AJ833A HP LC to LC Multi-mode OM3 2-Fiber 1.0m 1-Pack Fiber Optic Cable AJ834A HP LC to LC Multi-mode OM3 2-Fiber 2.0m 1-Pack Fiber Optic Cable AJ835A HP LC to LC Multi-mode OM3 2-Fiber 5.0m 1-Pack Fiber Optic Cable AJ836A HP LC to LC Multi-mode OM3 2-Fiber 15.0m 1-Pack Fiber Optic Cable AJ837A HP LC to LC Multi-mode OM3 2-Fiber 30.0m 1-Pack Fiber Optic Cable AJ838A HP LC to LC Multi-mode OM3 2-Fiber 50.0m 1-Pack Fiber Optic Cable AJ839A

**NOTE:** For VC Ethernet 10Gb uplinks **NOTE:** For VC Fibre Channel uplinks

NOTE: For NC550SFP 10Gb dual port NIC uplinks in the Matrix CMS

**NOTE:** Optical transceivers/SFP+ must be purchased to connect these cables.

**HP 10Gb SFP+ Copper cables** 

HP BladeSystem c-Class Small Form-Factor Pluggable .5m 10GbE Copper Cable 487649-B21 HP BladeSystem c-Class Small Form-Factor Pluggable 1m 10GbE Copper Cable 487652-B21 HP BladeSystem c-Class Small Form-Factor Pluggable 3m 10GbE Copper Cable 487655-B21 HP BladeSystem c-Class Small Form-Factor Pluggable 5m 10GbE Copper Cable 537963-B21 HP BladeSystem c-Class Small Form-Factor Pluggable 7m 10GbE Copper Cable 487658-B21

NOTE: For VC stacking between enclosures. 2 short links per Expansion kit, and 2 long links per Matrix rack (i.e. VC domain) is recommended.

**NOTE:** For VC Ethernet module uplinks (if Ethernet switch supports this uplink)

NOTE: For NC550SFP 10Gb dual port NIC uplinks in the Matrix CMS (if Ethernet switch supports this uplink)

1Gb Ethernet (CAT5e) cables

HP 1.2m/4ft CAT5 RJ45 M/M Ethernet Cable C7533A HP RJ45 to RJ45 Cat5e Black M/M 7.6m 1-pack Data Cable C7535A HP 4.3m/14ft CAT5 RJ45 M/M Ethernet Cable C7536A HP 7.6m/25ft CAT5 RJ45 M/M Ethernet Cable C7537A HP 15.2m/50ft CAT5 RJ45 M/M Ethernet Cable C7542A

NOTE: For OA/iLO port uplinks to Ethernet switch (2 for each BladeSystem c7000

Enclosure, 1 for each Matrix CMS SKU or HP ProLiant DL server)



# Ordering CloudSystem Matrix

**NOTE:** For OA enclosure linking (1 short link per Expansion Kit recommended). **NOTE:** For OA/iLO port uplinks to Ethernet switch (2 for each BladeSystem c7000

Enclosure, 1 for each Matrix CMS SKU or HP ProLiant DL server). **NOTE:** For 1Gb NIC uplinks to Matrix CMS SKU (optional, up to 4).

**NOTE:** For iSCSI device uplinks when present.

#### **Power cords**

#### **HP C19 - C20 Jumper Cords**

NOTE: Default power cord is a 6ft IEC C19 - C20 cord

HP C19 - C20 WW 250V 16Amp Flint Gray 1.20m Jumper Cord	AF575A
HP C19 - C20 WW 250V 16Amp Flint Gray 2.0m Jumper Cord	AF574A
HP C19 - C20 WW 250V 16Amp 2.5m Jumper Cord	295633-B22
HP C19 - C20 WW 250V 16Amp 4.5m Jumper Cord	E7804A

#### HP HV Power Cords 200 - 240V AC

HP HV Power Cords 200 - 240V AC	
HP C19 -Nema L6-30P US/CA 250V 16Amp 4.5m Power Cord	E7805A
HP C19 - Nema L6-20P NA/JP 250V 20Amp High Voltage 3.6m Power Cord	AF593A
HP C19 - NBR-14136 BR 250V 16Amp 2.5m Power Cord	AF592A
HP C19 - BS-1363/A UK/HK/SG 250V 13Amp 3.6m Power Cord	359615-031
HP C19 - CEE-VII EU 250V 16Amp 3.6m Power Cord	AF576A
HP C19 - AS3112-3 AU/NZ 250V 15Amp 3.6m Power Cord	AF577A
HP C19 - SABS-164 ZA 250V 16Amp 3.6m Power Cord	AF579A
HP C19 - CEI-23-50 IT/CL 250V 16Amp 3.6m Power Cord	AF580A
HP C19 - IEC-309 DK/SE/AR 250V 16Amp 3.6m Power Cord	AF581A
HP C19 - IS-1293 IN/PK/BD 250V 16Amp 2.5m Power Cord	AF582A
HP C19 - ISI-32 IL 250V 16Amp 2.5m Power Cord	AF583A
HP C19 - GB-1002 CN 250V 16Amp 2.5m Power Cord	AF584A
HP C19 - CNS-690 TW 250V 16Amp 2.5m Power Cord	AF585A
HP 240 VAC 4.5M Unterminated End NA Power Cord	E7806A

# Uninterruptible Power Systems

#### HP Rack Mounted R5500 UPS (single-phase)

HP R5500 6000VA INTL 3U Rackmount Uninterruptible Power System

AF416A

HP R5500 5000kVA NA/JP 3U Rackmount Uninterruptible Power System

AF426A

**NOTE:** For more information on the R5500 please consult the QuickSpecs at: http://h18000.www1.hp.com/products/quickspecs/11871\_div/11871\_div.html (Worldwide)

HP R8000/3 8000kVA Three Phase NA 6U Rackmount Uninterruptible Power System

### HP Rack Mounted R8000 UPS (3-phase UPS)

•	•	
HP R8000/3 8000kVA Three Phase INTL 6U Rackmount Uninterrupt	tible Power System AF432	Α
HP Rack Mounted R12000 UPS (3-phase UPS)		

HP R12000/3 12000VA Three Phase NA 6U Rackmount Uninterruptible Power System

HP R12000/3 12000VA Three Phase INTL 6U Rackmount Uninterruptible Power System

AF429A

AF430A

**NOTE:** For more information on the HP 3-Phase UPS products please consult the QuickSpecs at:

http://h18004.www1.hp.com/products/quickspecs/12857\_div/12857\_div.html (Worldwide)

AF431A

# **Additional Options**

HP 642 1075mm Shock Intelligent Series Rack	BW904A
HP 642 1075mm Pallet Intelligent Series Rack	BW903A
HP 642 1200mm Shock Intelligent Series Rack	BW908A
HP 647 1075mm Shock Intelligent Series Rack	BW912A
HP 647 1200mm Shock Intelligent Series Rack	BW914A
HP 642 1200mm Pallet Intelligent Series Rack	BW907A
HP 647 1075mm Pallet Intelligent Series Rack	BW911A
HP 647 1200mm Pallet Intelligent Series Rack	BW913A

**NOTE:** Please see the QuickSpecs for Technical Specifications and additional

information:

 $http://h18004.www1.hp.com/products/quickspecs/14223\_div/14223\_div.html$ 

(Worldwide)

**NOTE:** For additional information regarding Rack Cabinets, please see the following

URL: http://www.hp.com/go/rackandpower.

HP TFT7600 Rackmount Keyboard 17in US Monitor

### HP Rack Options Keyboards and Monitors

The Transport Reyboard Tall 05 Plottle	NGOSEN
HP TFT7600 Rackmount Keyboard 17in UK Monitor	AG053A
HP TFT7600 Rackmount Keyboard 17in FR Monitor	AG055A
HP TFT7600 Rackmount Keyboard 17in ES Monitor	AG057A
HP TFT7600 Rackmount Keyboard 17in DK Monitor	AG058A
HP TFT7600 Rackmount Keyboard 17in NO Monitor	AG059A
HP TFT7600 Rackmount Keyboard 17in CH Monitor	AG061A
HP TFT7600 Rackmount Keyboard 17in BE Monitor	AG063A
HP TFT7600 Rackmount Keyboard 17in RU Monitor	AG065A
HP TFT7600 Rackmount Keyboard 17in Intl Monitor	AG066A
HP 1U US Rackmount Keyboard with USB	AG072A
HP 1U UK Rackmount Keyboard with USB	AG073A
HP 1U DE Rackmount Keyboard with USB	AG074A
HP 1U FR Rackmount Keyboard with USB	AG075A
HP 1U IT Rackmount Keyboard with USB	AG076A
HP 1U ES Rackmount Keyboard with USB	AG077A
HP 1U DK Rackmount Keyboard with USB	AG078A
HP 1U NO Rackmount Keyboard with USB	AG079A
HP 1U SE/FI Rackmount Keyboard with USB	AG080A
HP 1U Rackmount Keyboard with USB	AG081A
HP 1U PT Rackmount Keyboard with USB	AG082A
HP 1U BE Rackmount Keyboard with USB	AG083A
HP 1U JP Rackmount Keyboard with USB	AG084A

AG052A

# **Additional Options**

HP 1U RU Rackmount Keyboard with USB	AG085A
HP 1U INT Rackmount Keyboard with USB	AG086A
<b>NOTE:</b> For additional information regarding Rack Options, please see the following URL: http://www.hp.com/go/rackandpower	
HP KVM Switch Options	
HP 1-pack PS/2 Virtual Media Interface Adapter  NOTE: Requires PS/2 and one USB port on server.	AF604A
HP BladeSystem c-Class KVM Interface Adapter	AF605A
HP Server Console 0x2x8 Port Analog Switch	AF616A
HP Server Console 0x2x16 Port Analog Switch	AF617A
HP KVM CAT5 1-pack PS/2 Interface Adapter	262588-B21
HP KVM CAT5 8-pack PS/2 Interface Adapter	262587-B21
<b>NOTE:</b> Cat5e cables are required to connect Interface Adapters to Consoles Switches. Cat52 cables can be found at the following URL: http://www.hp.com/go/kvm	
HP 1x4 USB/PS2 KVM Console Switch	AF611A
HP 1x4 KVM Console 6ft PS2 Cable	AF612A
HP 1x4 KVM Console 6ft USB Cable  NOTE: required for supporting USB peripherals.	AF613A
<b>NOTE:</b> For additional information regarding KVM switches, Serial Console servers, rack mount monitors, keyboards and all related options please see the following URL: http://www.hp.com/go/kvm	
<b>NOTE:</b> Cat5e cables are required to connect Serial Adapters to Serial Console Servers.	

Additional Serial Adapters and Cat5e cables can be found at the following URL: http://www.hp.com/go/kvm.

**NOTE:** For additional information regarding KVM switches, Serial Console servers, rack mount monitors, keyboards and all related options please see the following URL: http://www.hp.com/go/kvm.

#### Rack options for HP 10000 G2 Series racks

HP Universal 10636 G2 Front Door	AF019A
HP 10K G2 600W Graphite Stabilizer Kit	AF062A
HP 10K G2 600W Heavy Duty Graphite Stabilizer Kit	AF064A
Rack options for HP Intelligent Series racks	
HP Intelligent Series Rack Grounding Kit	BW891A
HP Intelligent Series JackBlack Rack Baying Kit	BW902A
HP 42U 1075mm Side Panel Kit	BW906A
HP 600m Rack Tie Down Kit	BW926A
HP 600mm JackBlack Rack Stabilizer Kit	BW932A
HP 42U Front Door Kit	BW934A
HP Quarter Turn Hook and Loop 10 Pack Kit	BW963A
HP Quarter Turn Hook and Loop 100 Pack Kit	BW964A
Rack options for HP Intelligent Series racks	
HP Intelligent Series Rack Grounding Kit	BW891A



### Additional Options

BW902A
BW926A
BW932A
BW934A
BW963A
BW964A

**NOTE:** For additional information regarding Rack Options, please see the following URL: http://www.hp.com/go/rackandpower.

### **HP Airflow Optimization**

HP 10000 Series Rack Airflow Optimization Kit

AF090A **NOTE:** The Airflow Optimization kit is designed to prevent hot and cold air from mixing thus optimizing the temperature at which the chilled air enters the racked servers.

NOTE: When configuring racks through Factory Express, a Rack Optimization kit will automatically ship with the rack. This kit is recommended for all other rack configurations also.

Managed Instance License License

HP Matrix OE Public Cloud HP Matrix Operating Environment Public Cloud Managed Instance 1 year 24x7 Support

HP Matrix Operating Environment Public Cloud Managed Instance 1 year 24x7 Support E-LTU

BD580AAE

**BD580A** 

HP Matrix Operating Environment Public Cloud Managed Instance 1 year 24x7 Support Flexible License

BD581A

NOTE: Each traditional (node-based) Matrix OE license includes rights to also manage one public cloud instance. For example, a purchase of 16 Matrix OE server licenses entitles the buyer to also manage up to 16 instances concurrently across all public clouds. This built-in public cloud licensing may be sufficient to cover all bursting needs of some CloudSystem users. If more extensive bursting is required, a Matrix OE public cloud managed instance license (BD580A, BD580AAE, and BD581A) is required for each additional VM that will be managed concurrently on public cloud infrastructure.

NOTE: Customers purchasing "t" quantity of the traditional (node-based) Matrix OE license and "p" quantity of the Matrix OE Public Cloud Managed Instance License will be able to burst up to "t+p" virtual machine(s) concurrently. The total number of VMs in use simultaneously across all cloud service providers may not exceed "t+p".

NOTE: The Matrix OE Public Cloud Managed Instance License (BD580A, BD580AAE, and BD581A) will be valid for a period of one year from the date of purchase. To extend rights to manage a public cloud instance beyond the license term, customers must purchase another license when their current license expires.

**NOTE:** For each purchased fixed or flexible license, a printed license entitlement certificate will be delivered. For each purchased electronic license, a license entitlement certificate will be delivered electronically.

**HP Care Pack services** 

**NOTE:** HP Care Pack services for the BladeSystem c7000 enclosure cover the enclosure, power supplies and fans. HP qualified rack options are covered by these services when installed within the same rack. HP supported BladeSystem c-Class enclosure devices including pass thru, Ethernet interconnect and virtual connect modules are also covered



# **Additional Options**

by the BladeSystem c7000 enclosure Care Pack services.

**NOTE:** SAN/Fabric switches for the HP BladeSystem c-Class enclosure are not covered under the BladeSystem c7000 enclosure Care Packs, SAN/Fabric switches carry separate Care Packs. SAN/Fabric Switch Care Pack service level support should always be uplifted to match existing storage or server service level.

#### **Hardware Services On-site Service**

HP 3 year Next business day c7000 Enclosure Hardware Support  NOTE: Uplifts the Ethernet devices to the same level of service as the c-class enclosure.	UE477E
HP 3 year 4 hour 13x5 c7000 Enclosure Hardware Support	UE478E
HP 3 year 4 hour 24x7 c7000 Enclosure Hardware Support	UE479E
HP 3 year 6 hour 24x7 Call to Repair c7000 Enclosure Hardware Support	UE480E
Hardware Services On-site Service	
HP 3 Years Next business day c-Class SAN Switch Hardware Support	UE436E
HP 3 Years 4 hour 13x5 c-Class SAN Switch Hardware Support	UE437E
HP 3 Years 4 Hour 24 hours	UE438E
HP 3 Years 6 Hour 24x7 Call-To-Repair c-Class SAN Switch Hardware Support	UE439E
HP Installation Storage Switches Service	U5988E
Software Operating Environment Care Packs	
HP 1 year 24x7 10 incidents Microsoft/Novell Software Technical Support	U9269E
HP 1 year 24x7 25 incident Red Hat High Performance Computing Software Technical Support	U3408E
HP 1 year 24x7 10 incidents SuSE IA32 Software Technical Support	U9936E
NOTE: For more information, customer/resellers can contact: www.hp.com/go/carepack	
NAME CANAL TO A STATE OF THE ST	

**NOTE:** SAN/Fabric switches for the HP BladeSystem c-Class enclosure are not covered under the BladeSystem c7000 enclosure Care Packs, SAN/Fabric switches carry separate Care Packs. SAN/Fabric Switch Care Pack service level support should always be uplifted to match existing storage or server service level.

#### **Hardware Services On-site Service**

Next Business Day On-site Service, 5-Day x 9-Hour Coverage, 3 Years, Electronic  NOTE: Uplifts the Ethernet devices to the same level of service as the c-class enclosure.	HA101A3#6Q6
4-Hour On-site Service, 5-Day x 13-Hour Coverage, 3 Years, Electronic	HA103A3#6Q6
4-Hour On-site Service, 7-Day x 24-Hour Coverage, 3 Years, Electronic	HA104A3#6Q6
6-Hour Call to Repair, On-site Service, 7-Day x 24-Hour Coverage, 3 Years, Electronic	HA105A3#6Q6
Support Plus	
Support Plus Service, 5-Day x 13-Hour Coverage	HA109A3#6Q6
Support Plus 24	
Support Plus 24 Service	HA110A3#6Q6
Proactive 24 Service - Mission Critical proactive environment 24x7 4hr onsite HW support	HA111A3#6Q6
Critical Service - Mission Critical proactive environment 6-Hour Call-to-Repair onsite HW support	HA112A3#6Q6
Hardware Installation. Electronic	HA113A1#5D2

**UK830E** 

HA124A1#5FX

HA115A1#5PA

HA115A1#5PB

UU960E

UU961E

**UE494E** 

HA115A1#5P9

HA113A1#5FY

HA334A1

# QuickSpecs

### Additional Options

#### Infrastructure Software On-site Services

HP Startup Insight Dynamics Recovery Management Service

NOTE: Disaster Recovery requires both a Primary Site and Secondary Site, and supported HP SAN Storage at both sites to have "Continuous Access" implemented between the SAN.

**NOTE:** All HP CloudSystem Matrix infrastructure ships with licensed disaster recovery protection for both physical and virtual servers, in coordination with data replication provided by EVA or XP Continuous Access software. Disaster recovery protection can be achieved by implementing a secondary infrastructure at a remote location, and enabling storage replication between the two sites.

HP Matrix Operating Environment Recovery Management Installation & Startup Service, Flexible

HP CloudSystem Upgrade (same CMS) Implementation Service

**NOTE:** This is a required Service to upgrade your Matrix environment to a later version.

**NOTE:** This service performs an upgrade to the Matrix environment using the existing Matrix HP SIM Central Management Server.

HP Implementation service for the CloudSystem Matrix Upgrade
HP CloudSystem Upgrade (different CMS) Implementation Service

**NOTE:** This is a required Service to upgrade your Matrix environment to a later version.

**NOTE:** This service performs an upgrade to the Matrix environment using requiring a different Matrix HP SIM Central Management Server (includes migrating data from the existing CMS to the new CMS)

existing CMS to the new CMS).

HP Implementation service for the CloudSystem Matrix Upgrade with Migration

**NOTE:** This is a required Service to expand your existing Matrix environment by adding Matrix Expansion Kits.

HP Hardware Install c-Class Enclosure and Server Blade Service

HP CloudSystem Expansion Kit Integration Implementation Service

**NOTE:** This is recommended to assist with onsite racking and cabling of CloudSystem Matrix enclosures into a rack, particularly when CloudSystem Matrix kits are purchased without a rack.

HP Install c7000 Enclosure and Server Build Service, Flexible

**NOTE:** This is recommended to assist with onsite racking and cabling of CloudSystem Matrix enclosures into a rack, particularly when CloudSystem Matrix kits are purchased without a rack.

**HP Additional Technical Assistance** 

**NOTE:** This service provides the capability to customize tasks and activities including assistance with design, implementation, migration, and project management.

**NOTE:** HP recommends the client purchase the optional 13 education credits (SKU# HF385E or HF385A1) found on every Matrix quote. Specific training recommendations for a given client will vary depending on the customer's existing knowledge and experience.

c-class BladeSystem administration (For customers new to ProLiant blades)

HP Insight Control: Management Fundamentals

HP Virtual Connect

HP Matrix OE: Infrastructure Administration

HK920S



# **HP CloudSystem Matrix**

# QuickSpecs

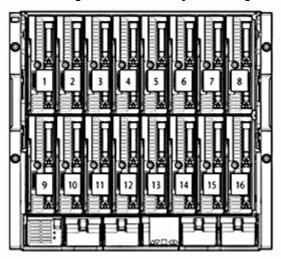
# **Additional Options**

HP Insight Control: Management Master	HK757S
HP Integrity Virtual Machines (Integrity Installations)	HB506S
Managing 3PAR Disk Arrays (3 PAR installations)	HK902S
HP Care Pack Service for ProLiant Training	HF385E



# **Technical Specifications**

### Half-height server blade bay numbering

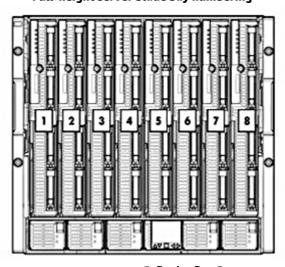


- 1. Device Bay 1
- 2. Device Bay 2
- 3. Device Bay 3
- 4. Device Bay 4
- 5. Device Bay 5
- 6. Device Bay 6
- 7. Device Bay 7
- 8. Device Bay 8

- 9. Device Bay 9
- 10. Device Bay 10
- 11. Device Bay 11
- 12. Device Bay 12
- 13. Device Bay 13
- 14. Device Bay 14
- 15. Device Bay 15
- 16. Device Bay 16

**NOTE:** Half-height servers should be populated from top and bottom from left to right (looking at the front of the enclosure). So the first two half-height servers would be placed in bays 1 & 9 the second two half-height servers would be placed in bays 2 & 10 and so on until the enclosure is full.

### Full-height server blade bay numbering



- 1. Device Bay 1
- 2. Device Bay 2

- 5. Device Bay 5
- 6. Device Bay 6

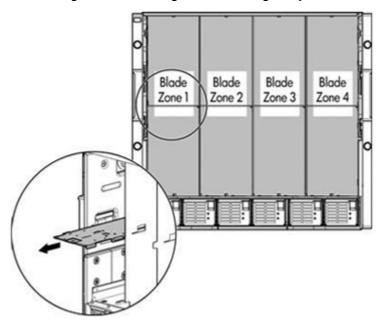


# **Technical Specifications**

3. Device Bay 34. Device Bay 47. Device Bay 78. Device Bay 8

NOTE: Full-height servers should be populated from left to right.

### Mixed Configuration - Full Height and Half-Height Population rules



The BladeSystem c7000 enclosure is divided into 4 zones by the vertical support metalwork. Within each zone a removable divider is used to support half height devices. To install a full-height blade in any zone this divider must be removed. As a consequence a zone can only contain either full-height server blades or half-height server blades.

**NOTE:** Storage blades and tape blades can be installed in the same zone as both full-height and half-height server blades, a bracket ships with each SB40c tape blade that allows a half-height blade to be mounted on top of the tape blade.

**NOTE:** The lower tape or storage blade cannot be removed without first removing the upper half-height blade.

HP BladeSystem	Dimensions	Height	17.4 in (442 mm)
c7000 enclosure		Width	17.6 in (447.04 mm)
		Depth	32 in (813 mm)
	Shipping dimensions	Height	29.88 in (759 mm)
		Width	23.88 in (607 mm)
		Depth	39.88 in (1013 mm)
	Single-phase enclosure	Unboxed	192 lb (87 kg)
	weight	Shipping	235 lb (106.6 kg)
	Three -phase enclosure	Unboxed	222 lb (100.7 kg)
	NA/JPN weight	Shipping	265 lb (120.2 kg)
	Three-phase enclosure	Unboxed	222 lb (100.7 kg)
	international weight	Shipping	265 lb (120.2 kg)



# **Technical Specifications**

DC input enclosure weight	Unboxed	151 lb (68.5 kg)
	Shipping	194 lb (88 kg)
Maximum enclosure	Unboxed	450 lb (204 kg)
weight (approximate)	Shipping	493 lb (223.6 kg)
Temperature range	Operating	50° to 95° F (10° to 35° C)
	Non-Operating	-22° to 140° F (-30° to 60° C)
Relative humidity	Operating	10 to 90% relative humidity (Rh), 28°C (82.4°F) maximum wet bulb temperature, noncondensing.
	Non-Operating	5 to 95% relative humidity (Rh), 38.7°C (101.7°F)maximum wet bulb temperature, noncondensing.

**NOTE:** Operating temperature has an altitude derating of 1.8° F (1° C) per 1,000 ft (304.8 m). No direct sunlight. Upper operating limit is 10,000 ft (3,048 m) or 70Kpa/10.1 psia. Upper non-operating limit is 30,000 ft (9,144 m) or 30.3 KPa/4.4 psia. Storage maximum humidity of 95% is based on a maximum temperature of 113° F (45° C). Altitude maximum for storage is 70 KPa.

Power	Input requirements -	Rated input frequency	50 to 60 Hz	
	single-phase model	2250W PSU	Rated input voltage	100 to 120 VAC 200 to 240 VAC
			Rated input current per power supply	12.3A at 100 - 120 VAC 13.1 A at 200 VAC 12.6 A at 208 VAC 11.9 A at 220 VAC
			Rated input power per power supply	2612 VA Max
		2400W PSU	Rated input voltage	200 to 240 VAC
			Rated input current per power supply	13.9 A at 200 VAC 13.3 A at 208 VAC 12.6 A at 220 VAC
			Rated input power per power supply	2780 VA
	Power cords	Single-Phase	IEC-320 C19-C20 1.22m (6 ft)	
		3-Phase NA/JPN	2 x NEMA L15-30p 2.44m (10 ft)	
		3-Phase International	2 x IEC-309 200/346 V - 2.44m (10 ft)	240/415 V, 5-Pin, 6h 16A
		-48V DC Power	Terminal lug: 45DG 4AW	/G 1/4 2H
			Two-hole lug 45 degree bend 0.25in. (6.4mm) stud ho 0.63in. (16mm) hole spa	
	Output specifications	HP 2250W Hot-Plug Power Supply	200 - 240 VAC 2250 W 100 - 120 VAC 960 W	

# **Technical Specifications**

(per power supply) HP 2400W High Efficiency 200 - 240 VAC 2400 W

**Hot-Plug Power Supply** 

HP 2250W -48V DC Hot- 2250W

**Plug Power Supply** 

Acoustic noise Listed are the declared A-Weighted sound power levels (LWAd) and declared

average bystander position A-Weighted sound pressure levels (LpAm) when the product is operating in a 23°C ambient environment. Noise emissions were measured in accordance with ISO 7779 (ECMA 74) and declared in accordance

with ISO 9296 (ECMA 109).

Idle

LWAd 7.5 Bels LpAm 57 dB

Idle

LWAd 7.5 Bels LpAm 57 dB

# Environmental-friendly products and approach

# End-of-life management and recycling

Hewlett-Packard offers end-of-life HP product return, trade-in, and recycling programs in many geographic areas. For trade-in information, please go to: http://www.hp.com/go/green. To recycle your product, please go to: http://www.hp.com/go/green or contact your nearest HP sales office. Products returned to HP will be recycled, recovered or disposed of in a responsible manner.

The EU WEEE directive (2002/95/EC) requires manufacturers to provide treatment information for each product type for use by treatment facilities. This information (product disassembly instructions) is posted on the Hewlett Packard web site at: <a href="http://www.hp.com/go/green">http://www.hp.com/go/green</a>. These instructions may be used by recyclers and other WEEE treatment facilities as well as HP OEM customers who integrate and re-sell HP equipment.



# **Power Specifications**

**NOTE:** To review maximum system power ratings for facilities planning purposes use the Active Answers Power Calculator which is available via the online tool located at URL: http://www.hp.com/go/bladesystem/powercalculator

© Copyright 2013 Hewlett-Packard Development Company, L.P.

The information contained herein is subject to change without notice.

Microsoft and Windows are US registered trademarks of Microsoft Corporation.

Intel, the Intel logo, Xeon and Xeon Inside are trademarks of Intel Corporation in the U.S. and other countries.

AMD Opteron™ is a US registered trademark of AMD Corporation.

The only warranties for HP products and services are set forth in the express warranty statements accompanying such products and services. Nothing herein should be construed as constituting an additional warranty. HP shall not be liable for technical or editorial errors or omissions contained herein.

